5827 5TH LINE

OUSTIC, ON N0B 2K0

DETACHED DWELLING UNIT



GENERAL NOTES

- 1. ALL CONSTRUCTION AND MATERIALS SHALL BE AS SPECIFIED AND IN ACCORDANCE WITH ALL APPLICABLE CODES, ORDINANCES, LAWS, PERMITS AND THE CONTRACTED DOCUMENTS.
- 2. THE CONTRACTOR/BUILDER SHALL BE RESPONSIBLE FOR THE ACCURATE PLACEMENT OF ALL NEW CONSTRUCTION ON THE SITE.
- 3. THE CONTRACTOR SHALL VERIFY ALL DIMENSIONS AND SITE CONDITIONS BEFORE COMMENCING THE CONTRACTED WORK. SHOULD A DISCREPANCY APPEAR IN THE CONTRACT DOCUMENTS OR BETWEEN THE CONTRACT DOCUMENTS AND THE EXISTING CONDITIONS, NOTIFY THE DESIGNER IMMEDIATELY ON HOW TO PROCEED.
- 4. SHOULD A CONFLICT OCCUR IN OR BETWEEN THESE DRAWINGS AND THE SPECIFICATIONS PROVIDED, THE SPECIFICATIONS SHALL TAKE PRECEDENCE.
- 5. NO PORTION OF THE WORK REQUIRING A SHOP DRAWING OR SAMPLE SUBMISSION SHALL BE COMMENCED UNTIL THE SUBMISSION HAS BEEN REVIEWED BY THE DESIGNER. ALL PORTIONS OF WORK STEMMING FROM THIS SUBMISSION SHALL BE IN ACCORDANCE WITH THE REVIEWED SHOP DRAWINGS AND SAMPLES.
- 6. ALL DRAWINGS ARE NOT TO BE SCALED.

CONFINED TO THE AREAS PERMITTED BY THE OWNER.

- ALL DIMENSIONS GIVEN TAKE PRECEDENCE OVER ANY INTERPRETATION OF SCALE.
 ALL DIMENSIONS ARE MEASURED TO THE FACE OF STUDS or FACE OF CONCRETE or FACE OF INSULATED CONCRETE FORM.
- 7. CONTRACTOR TO PROVIDE ALL NECESSARY BLOCKING, BACKING, AND FRAMING FOR LIGHT FIXTURES, ELECTRICAL UNITS, A.C. EQUIPMENT, RECESSED ITEMS, AND ALL OTHER FRAMING ITEMS AS REQUIRED.
- 8. WHERE LARGER STUDS OR FURRING IS REQUIRED TO COVER PIPING AND CONDUITS, THE LARGER STUD SIZE OR FURRING SHALL EXTEND THE FULL SURFACE OF THE WALL WIDTH AND LENGTH.
- 9. PROVIDE ALL ACCESS PANELS AS REQUIRED BY GOVERNING CODES TO ALL CONCEALED SPACES, VOIDS, ATTICS ETC.
- 10. ALL PRE-ENGINEERED TRUSSES & FLOOR JOISTS ARE TO BE REVIEWED BY DESIGNER or ENGINEER PRIOR TO ORDERING OF PRODUCT.
- 11. THE CONTRACTOR MUST KEEP ALL OPERATIONS THAT PERTAINS TO THE CONSTRUCTION OF THE PROJECT
- 12. THE JOB SITE SHALL BY MAINTAINED IN A CLEAN AND ORDERLY CONDITION AT ALL TIMES. ALL DEBRIS, LITTER SHALL BE CLEANED DAILY TO ACHIEVE THIS. EACH CONTRACTOR AND SUB-CONTRACTOR IMMEDIATELY UPON COMPLETION OR EACH PHASE OF THE CONTRACTED WORK SHALL REMOVE ALL TRASH AND DEBRIS STEMMING FROM HIS/HER OPERATIONS.
- 13. ALL MATERIALS STORED ON THE SITE SHALL BE PROPERLY STACKED AND PROTECTED TO PREVENT DAMAGE OR DETERIORATION. IF THESE MEASURES ARE NOT ADHERED TO, REJECTION OF THE WORK MAY BE APPLIED.
- 14. SHOULD ERRORS AND OMMISSIONS BE NOTICED ON THIS DRAWING SET, THEY ARE TO BE REPORTED TO THE DESIGNER IMMEDIATELY FOR FURTHER INSTRUCTION. FAILURE TO REPORT DISCREPANCIES IMMEDIATELY RELIEVES THE DESIGNER OF THE CONSEQUENCES THAT MAY/MAY NOT OCCUR.
- 15. THIS DRAWING SET IS THE PROPERTY OF THE DESIGNER AND CANNOT BE REPRODUCED OR COPIED WITHOUT OUR WRITTEN CONSENT.

CONTRACTOR'S NOTES

- THIS CONSTRUCTION DOCUMENT SET HAS BEEN ISSUED FOR CONSTRUCTION UNDER THE ASSUMPTION THE CONTRACTOR CONTRACTED FOR THE PROJECT BUILD IS COMPETENT AND HAS EXPERIENCE IN THIS BUILDING TYPE. BY ENTERING INTO A CONTRACT WITH THE OWNER, THE CONTRACTOR ASSURES BOTH THE OWNER AND DESIGNER THEY POSSESS THE NECESSARY SKILLS TO COMPLETE THIS PROJECT WITHOUT EXTENSIVE ARCHITECTURAL & ENGINEERING SERVICE SUPPORT.
- IT IS TO BE UNDERSTOOD BY THE CONTRACTOR THAT THIS PROJECT MAY REQUIRE ADJUSTMENTS DUE TO FIELD CONDITIONS BUT IS STILL TO MAINTAIN THE GENERAL INTENT OF COMPLYING WITH ALL APPLICABLE BUILDING CODES.
- CHANGES THAT ARE MADE ON SITE WITHOUT PRIOR NOTICE AND CONSENT OF THE DESIGNER ARE UNAUTHORIZED AND SHALL RELIEVE THE DESIGNER OF ALL RESPONSIBILITY THAT MAY/MAY NOT OCCUR FROM THESE UNAUTHORIZED CHANGES.
- SHOULD ADDITIONAL DETAIL, GUIDANCE OR CLARIFICATION BE NEEDED TO COMPLETE THE PROJECT, PROMPT NOTICE SHALL BE GIVEN TO THE DESIGNER IN ORDER TO DEAL WITH THE SITUATION.

ARCHITECTURAL ABBREVIATIONS
* = SPECIAL EXCEPTION (TAKE NOTE) & = ANDAFF = ABOVE FINISHED FLOOR AC = AIR CONDITIONING ALT = ALTERNATE ARCH = ARCHITECTURAL APPROX = APPROXIMATE ASAP = AS SOON AS POSSIBLE B/O = BOTTOM OF BFF = BELOW FINISHED FLOOR BK = BLOCKING BLDG = BUILDING BRG = BEARING BTU = BRITISH THERMAL UNIT CL = CENTER LINE CLG = CEILING COL = COLUMN CONC = CONCRETE CONT = CONTINUOUS CF = CUBIC FEET C/W = COMPLETE WITH DF = DOUGLAS FIR DIA = DIAMETER DIM = DIMENSION DN = DOWNDW = DISHWASHER DWG = DRAWING EA = EACHELECT = ELECTRICAL ENG = ENGINEER (ED) EQ = EQUAL EXT = EXTERIOR F/O = FACE OFF = FOOTING TYPE FB = FLOOR BEAM FD = FLOOR DRAIN FIN = FINISH FJ = FLOOR JOIST FM = FLUSH MOUNT FP = FIREPLACE FT = FOOT, FEET FURN = FURNACE GWB = GYPSUM WALL BOARD HORIZ = HORIZONTAL HWT = HOT WATER TANK HVAC = HEATING, VENTING & AIR CONDITIONING ICF = INSULATED CONCRETE FORM

INCL = INCLUDE (ING) INFO = INFORMATION INSUL = INSULATION INT = INTERIOR LAV = LAVATORYLSL = LAMINATED STRAND LUMBER LVL = LAMINATED VENEER LUMBER MATL = MATERIAL MAX = MAXIMUMMECH = MECHANICAL MIN = MINIMUM MISC = MISCELLANEOUS N/A = NOT APPLICABLE NOM = NOMINALNTS = NOT TO SCALE OC = ON CENTRE OPP = OPPOSITE PLA = POINT LOAD FROM ABOVE PLY = PLYWOODPWDR = POWDER ROOM R = RISER(S)RIM = RIM JOIST REBAR = REINFORCING BAR REC = RECREATION REFRIG = REFRIGERATOR REQ'D = REQ'DRM = ROOMRO = ROUGH OPENING SECT = SECTION SPF = SPRUCE PINE FIR SQ = SQUARESTD = STANDARD SUB = SUBSTITUTE T/O = TOP OFT&G = TONGUE & GROOVE TM = TOP MOUNT TYP = TYPICAL U/S = UNDER SIDE UNFIN = UNFINISHED UNO = UNLESS NOTED OTHERWISE V = VOLTVERT = VERTICAL WC = WATER CLOSET WIC = WALK-IN CLOSET WP = WATERPROOF W/ = WITHW/O = WITHOUT

ICF = INSULATED CONCRETE FORM

SHEET	SHEET NAME
A0.01	COVER SHEET
A1.01	PROPOSED FLOOR PLANS
A2.01	ELEVATIONS
A3.01	BUILDING SECTIONS
EX.01	EXISTING FLOOR PLANS

SHEET LIST

WINDOWS	#	LOCATION	OPERATION	GLAZING	INTERIOR	EXTERIOR	TOTAL DEPTH	SIZE
W1	5	MAIN LEVEL	DOUBLE SLIDER	ARGON FILLED 0.28 MAX U VALUE	WHITE	SMOKED TIMBER	10 1/2"	40.5" x 46"
W2	1	KITCHEN	AWNING	ARGON FILLED 0.28 MAX U VALUE	WHITE	SMOKED TIMBER	10 1/2"	40.5" x 36"
W3	1	BEDROOM	DOUBLE SLIDER	ARGON FILLED 0.28 MAX U VALUE	WHITE	SMOKED TIMBER	10 1/2"	72" x 40'
DOORS	#	LOCATION	OPERATION	GLAZING	INTERIOR	EXTERIOR	TOTAL DEPTH	SIZE
D1	1	FOYER	FIBERGLASS WOOD TEXTURE DOOR	ARGON FILLED 0.28 MAX U VALUE	STANDARD WOODGRAIN	SMOKED TIMBER	6 5/8"	64" x 80"
D2	1	KITCHEN	FIBERGLASS SMOOTH DOOR	ARGON FILLED 0.28 MAX U VALUE	WHITE	SMOKED TIMBER	6 5/8"	32" x 80'
D3	1	STAIRWAY	FIBERGLASS SMOOTH DOOR	NONE	WHITE	WHITE	6 5/8"	32" x 80'

CHART

— 1980

DESIGN-BUILD

58 WOOLWICH ST. NORTH BRESLAU, ON.

(519)576-0937

MATTKOCHER@CHARTHOME.CA

PROJECT NORTH	TRUE NORTH

DATE	ISSUE / REVISION
Date	Revision

These documents are instruments of service and are the property of Canadian Home and Renovation Team. They may not be reproduced, altered or reused without the expressed written consent of CHART

MITCHELL/ FITZHENRY

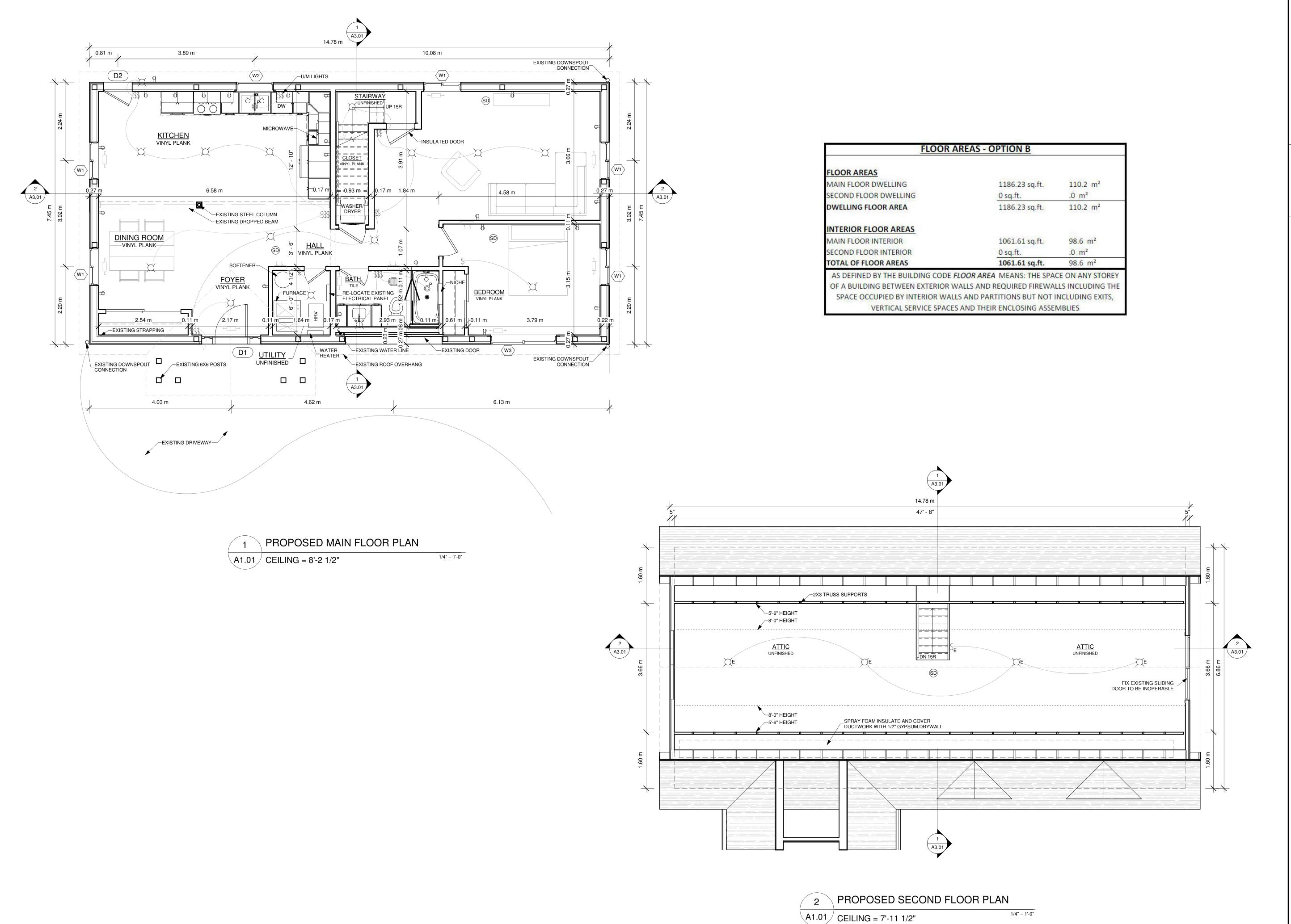
DETACHED DWELLING UNIT

COVER SHEET

Project Number

1
Date SEPTEMBER 12, 2023
Drawn by M. KOCHER
Checked by Scale

23-09-12 12:19:18 PM



THART

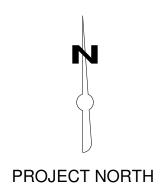
— 1980

DESIGN-BUILD

58 WOOLWICH ST. NORTH BRESLAU, ON.

(519)576-0937

MATTKOCHER@CHARTHOME.CA



JECT NORTH TRUE NORTH

Ι,		
	DATE	ISSUE / REVISION
	Date	Revision
П		

These documents are instruments of service and are the property of Canadian Home and Renovation Team. They may not be reproduced, altered or reused without the expressed written consent of CHART

MITCHELL/ FITZHENRY

DETACHED DWELLING UNIT

PROPOSED FLOOR PLANS

Project Number 1

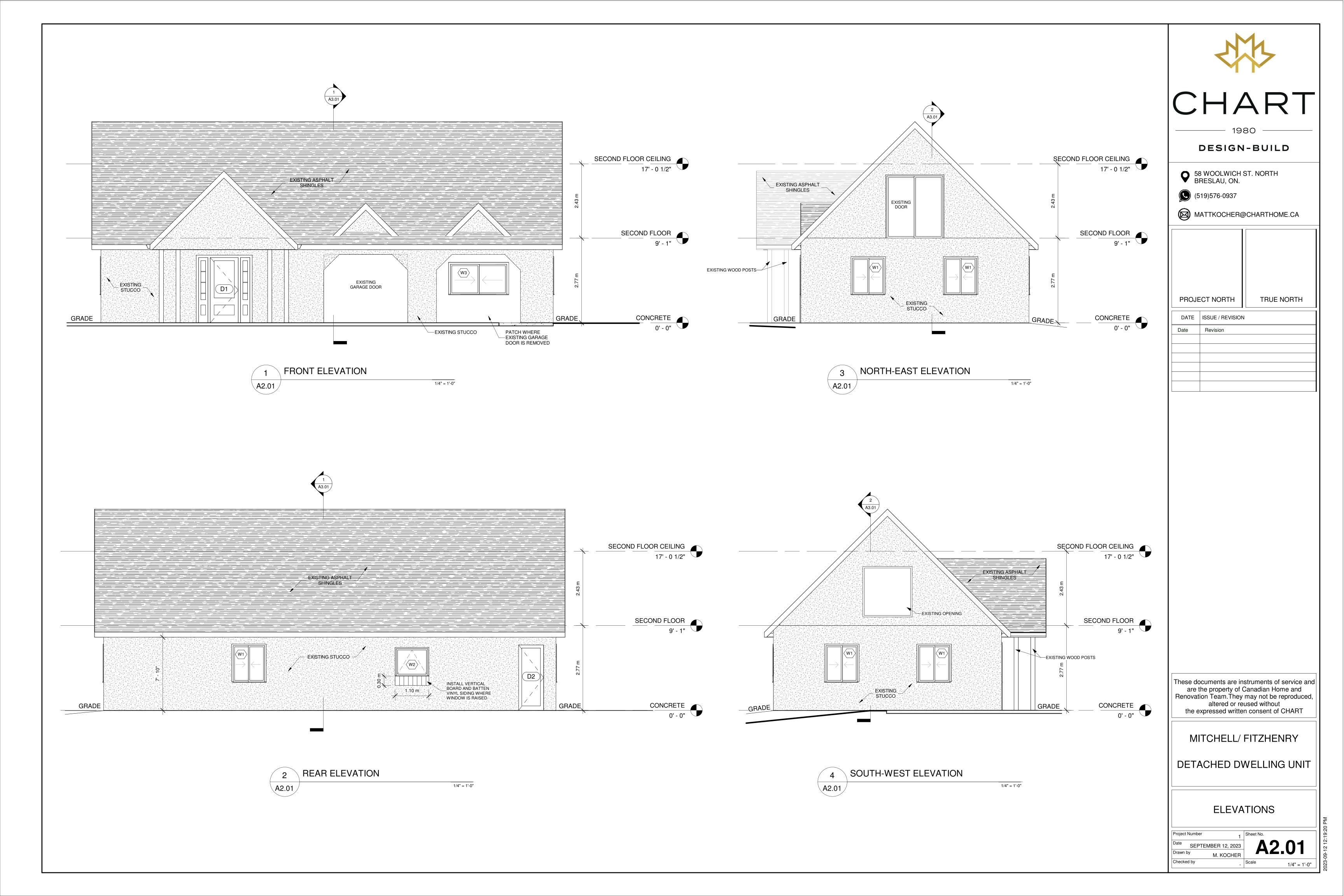
Date SEPTEMBER 12, 2023

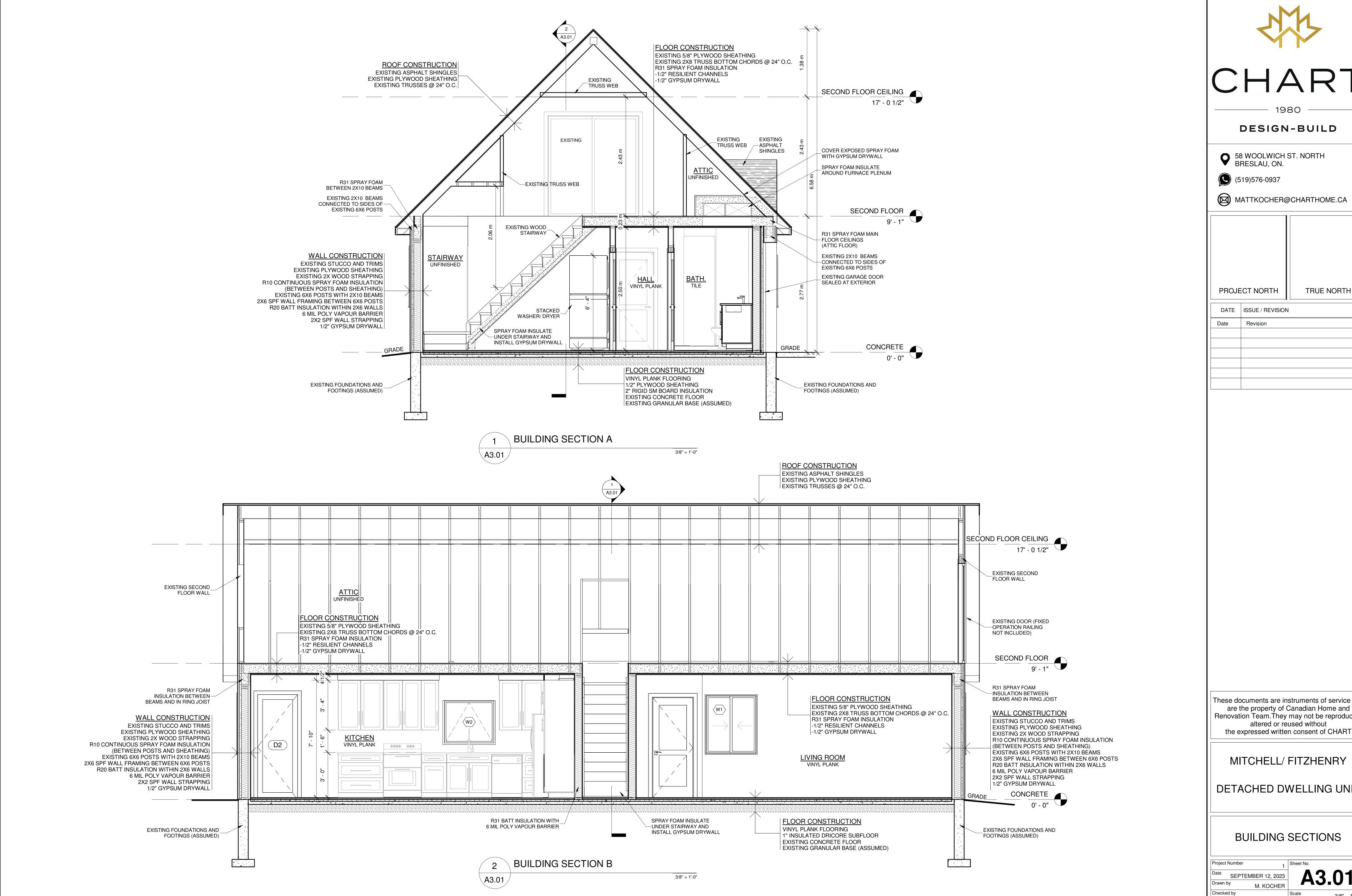
Drawn by M. KOCHER

Checked by Scale

A1.01

Scale 1/4" = 1'-0"







MATTKOCHER@CHARTHOME.CA

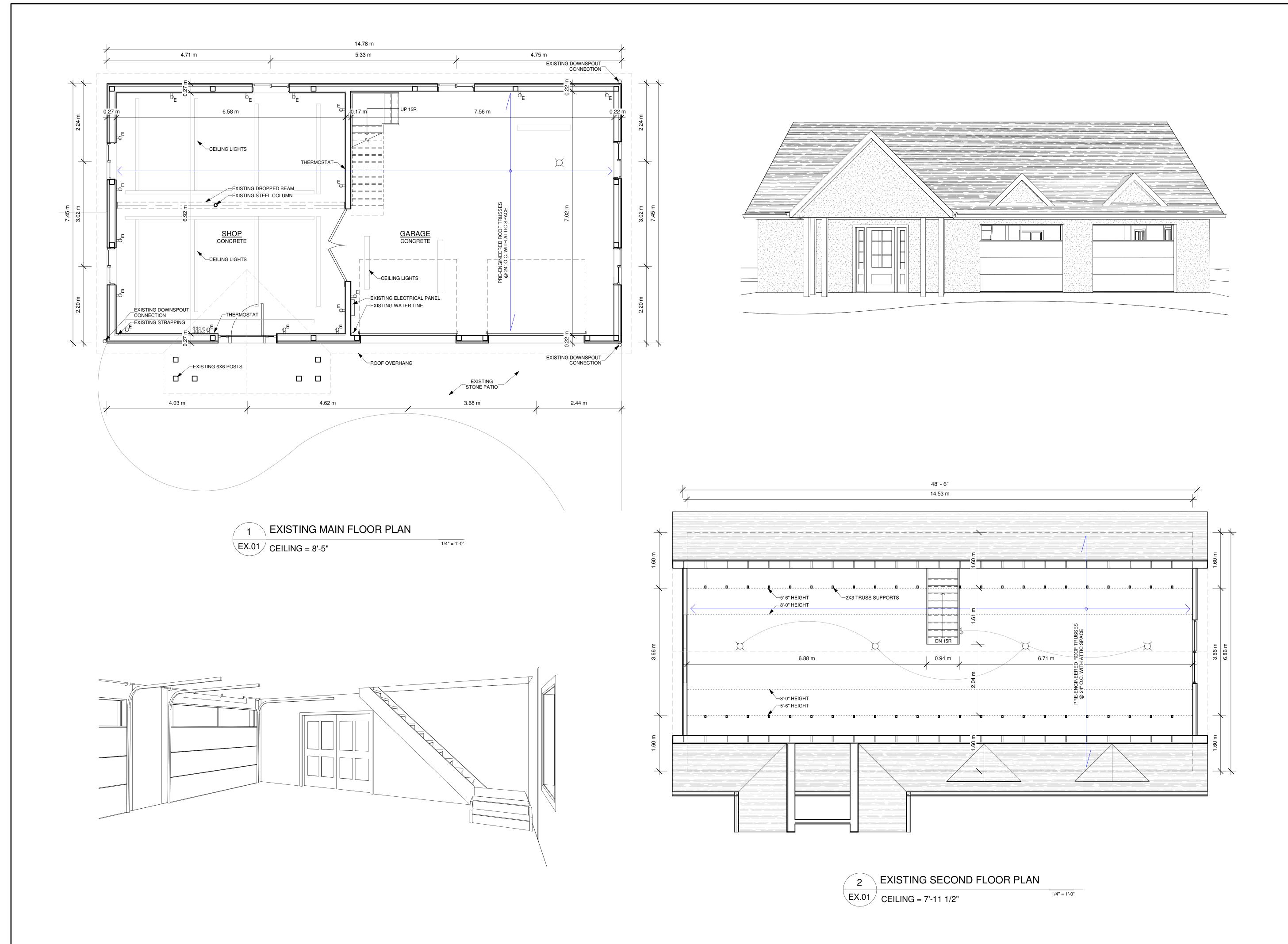
These documents are instruments of service and are the property of Canadian Home and Renovation Team. They may not be reproduced, altered or reused without the expressed written consent of CHART

MITCHELL/ FITZHENRY

DETACHED DWELLING UNIT

BUILDING SECTIONS

3/8" = 1'-0"





CHART

— 1980

DESIGN-BUILD

58 WOOLWICH ST. NORTH BRESLAU, ON.

(519)576-0937

MATTKOCHER@CHARTHOME.CA

PROJECT NORTH

DATE	ISSUE / REVISION
Date	Revision

These documents are instruments of service and are the property of Canadian Home and Renovation Team.They may not be reproduced, altered or reused without the expressed written consent of CHART

MITCHELL/ FITZHENRY

DETACHED DWELLING UNIT

EXISTING FLOOR PLANS

Project Number

1
Date SEPTEMBER 12, 2023
Drawn by M. KOCHER
Checked by Scale